

Brexit: one year later

Atradius Economic Research - June 2017

Summary

- The UK economy has been remarkably resilient since the vote to leave the EU, but one year on, growth is being increasingly challenged. Inflation is the main culprit as real wage growth has turned negative, squeezing household purchasing power.
- UK insolvencies have been rising since Q3 of 2016 and are forecast to increase 6% this year and 8% next year. Business failures are expected to be concentrated in consumer-facing sectors like retail and accommodation and those that depend on imported materials like construction.
- Effects on the rest of Europe have been limited so far, especially as domestic politics have thus far bucked the trend towards populism, easing uncertainty. But we still forecast insolvencies in 2017-2018 to be higher in Europe than if there was no Brexit, particularly in those countries with close economic ties to the UK like Ireland, the Netherlands and Belgium.

UK economy: resilient and stable, but inflation beginning to bite

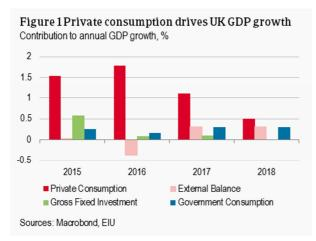
In the aftermath of the 23 June 2016 decision to leave the EU, the UK economy has been surprisingly resilient.. After an initial shock, confidence quickly rebounded and consumers continued to support solid economic growth. A sharp depreciation of the pound sterling also contributed to higher growth, boosting manufacturing exports in particular. But now the flipside of the weak pound sterling is beginning to ease momentum as it weighs on consumer spending.

The pound sterling has depreciated about 14% relative to the euro and USD compared to June 2016, with most of the adjustment taking place directly after the referendum. This increases the costs of imported goods, which, coupled with the recovery in oil prices since early 2016, is driving up prices. Annual

consumer price inflation has reached 2.7% in April 2017, the highest level since August 2013. Despite the lowest unemployment rate in over 40 years (4.6%) and robust employment growth, wages have not kept up with inflation, in part due to relatively low productivity growth. In March 2017, wages grew only 2.1% y-o-y, suggesting a contraction in real wages, or decreasing consumer spending power.

Private consumption drove 1.8% GDP growth out of a total 1.8% growth experienced in 2016 (net exports cancelled out the small contributions of government consumption and fixed investment). GDP growth slowed to 0.2% q-o-q in Q1 of 2017, down from an average quarterly rate of 0.6% in 2016 and marked the slowest pace in four years. As expected, the

slowdown is concentrated in consumer-focused industries like retail and hospitality (though this should be partially offset by higher foreign visitors to the UK, attracted by the weaker pound sterling (+4% in 2016)). This comes at a time of low household savings rates – only 3.3% in Q4 of 2016. Furthermore, in 2017 consumer credit conditions are expected to tighten for the first time in six years.¹



With low savings, tightening access to credit, and slipping real wages, private consumption is forecast to ease in 2017. However, economic growth will be more broad-based as higher government consumption and a positive contribution from the external balance, thanks to more competitive exports, will help to keep annual GDP growth stable around 1.7%. Business investment has held up better than expected and is expected to be stable in 2017, in part due to the long-term nature of most investment as well as the demonstrated ongoing confidence in the UK economy. However, as negotiations with the EU heat up, we expect uncertainty to increase, which could have a more negative effect on consumption and investment in 2018.

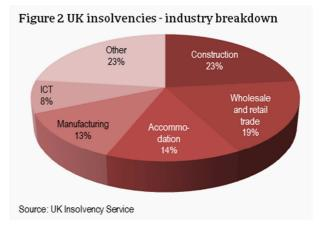
Corporate insolvencies to increase in the UK

Insolvencies rose by 1% in the UK in 2016 for the first year since 2011. In Q1 of 2017, the UK Insolvency Service estimates that 3,967 companies entered insolvency, a 4.5% q-o-q increase and 5.3% y-o-y increase. This marks the third consecutive quarterly increase in business failures.

An industry-level breakdown shows that last year's insolvencies were concentrated in the Construction, Retail, and Hospitality sectors. The construction sector generally has the highest insolvencies per year

¹ Availability of unsecured loans to households according to Bank of England bank lending survey 2017Q1.

in the UK, due to the high number of small firms and intense competition. With pound sterling's depreciation, these firms are also exposed to higher costs for imported raw materials. The retail and accommodation sectors are also expected to see elevated insolvencies in 2017 and 2018 due to weaker consumption. These sectors will also see their balance sheets challenged in 2017 with the implementation of the National Living Wage (the obligatory minimum wage) and the rollout of pension auto-enrolment to smaller firms.

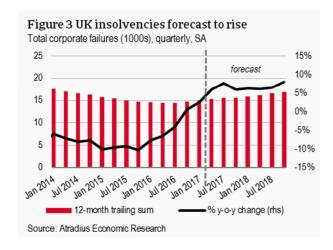


Furthermore, the foreign-exchange hedges that protected many firms from pound sterling volatility in the aftermath of the referendum are also beginning to expire, which could expose more companies to more expensive imported goods and services.

Some sectors are seeing improving insolvency performance though. The weak pound sterling helped boost Agriculture sector income in 2016 supporting an 8% decline in sector insolvencies. Manufacturing also benefitted from the weak pound sterling as it boosts the foreign competitiveness of UK manufactured goods. Insolvencies in that sector fell 5% in 2016. UK exports are further supported by more robust growth in the eurozone.

The UK insolvency outlook for 2017 and 2018, however, remains negative. Consumer-oriented sectors account for a much larger share of the total economy – services account for about 80% of GDP with industry covering only 20%. We expect that the current trends will continue and even increase through the remainder of the year. The total number of nationwide insolvencies is forecast to increase 6% in 2017 and 8% in 2018.

² Absolute insolvencies in England and Wales increased 16% in 2016 compared to 2015, due to changes in claimable expense rules which sparked 1,796 personal service companies to go insolvent in Q4. Underlying insolvencies increased 1% in 2016, roughly in line with our forecast. In this report, we consider the underlying UK insolvency statistics.



Impact on EU is limited thus far but shortterm outlook is not immune to spill-overs

Immediate economic fall-out for the EU in the aftermath of the UK's membership referendum was largely limited. It was expected that uncertainty would adversely affect economic growth in EU countries with close trade and investment ties to the UK already.³ Confidence, however, is holding up and stock markets continue to reach new highs. Furthermore, in the period prior to the snap election in June, uncertainty had eased as the Brexit situation had proven more stable than predicted. However, the unexpected election result heralds a further period of uncertainty.

We expect negative effects to increase in the rest of the year and 2018 as negotiations intensify, especially if it remains uncertain whether a deal can be struck. However, the magnitude of the negative impact is lower than predicted last June. An overview of the direct, short-term impacts is presented in the heat table below. A weaker GBP means a stronger euro for firms trading with the UK – this benefits importers and hurts exporters. Any country or firm that is involved with the UK also could suffer from lower GDP growth and higher insolvencies in the UK.

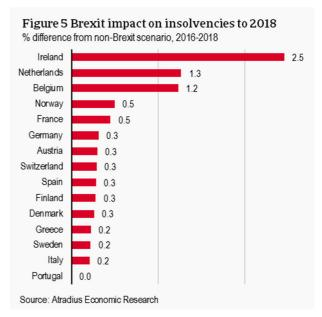
Figure 4 Overview of impact channels for Europe

	Exporters to UK	Importers from UK
GBP ↓	Negative	Positive
UK GDP growth ♣	Moderately negative	Moderately negative
UK insolvencies 1	Negative	Moderately negative

Source: Atradius Economic Research

In terms of economic and financial linkages to the UK, Ireland, the Netherlands, and Belgium are the most vulnerable. These countries are followed by France,

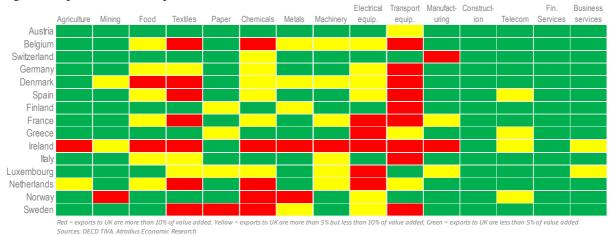
Germany and Spain. On top of the identified direct impact channels, increasing uncertainty should weigh on both UK and EU confidence and financial conditions, weighing on activity in EU countries through both channels. The OECD estimates that this could have a negative impact of about 1% lower GDP across the EU compared to a baseline scenario with no Brexit from 2016-2018. Since insolvencies are closely aligned with the business cycle, changes in GDP growth developments have an effect on insolvency growth developments. We predict a similar magnitude increase in business failures largely corresponding to the countries most exposed to the UK. The projected impact on insolvencies until 2018 is presented below – presenting the *difference* in the total number of insolvencies from 2016 to 2018 compared to the no-Brexit scenario.



Ireland is clearly the most vulnerable, with strong economic, geographic and historical ties. We forecast that corporate failures will be 2.5% higher there. Ireland is followed by the Netherlands and Belgium with 1.3% and 1.2% higher insolvencies respectively. The remainder of surveyed Europe is only expected to see very mild impacts.

³ For a full discussion of the impact on GDP used as a baseline in the insolvency analysis presented here, refer to 'The potential implications of Brexit on European insolvencies' (June 2016), Atradius Economic Research.

Figure 6 European sectors most exposed to UK



Looking to the sectoral level, a heat map of major industries by European country is presented in Figure 6. This is determined simply by the export exposure to the UK. Overall, the UK imports a significant share of value added in the Chemicals, Transport, and Textiles industries from Europe. More domestically-based, non-export intensive industries like Construction and Financial Services are well-insulated from spill-overs. At the country level, Ireland faces the most broad-based negative consequences from a weaker pound sterling and slower growth there, as nearly all sectors are flagged red. The Benelux and Nordic countries also face moderate impacts on a wide range of exporting sectors.

Outlook

The UK economy is forecast to see steady but slowing GDP growth in the coming two years. Increasing inflation, stemming primarily from the weak pound sterling, is the main driver of slower GDP growth and higher insolvencies thus far. This is expected to translate into higher insolvencies in the UK: up 6% this year and 8% next year. Economic growth across European countries also remains steady, though lacklustre, with a more limited impact of Brexit than previously predicted. The insolvency outlook across the rest of the continent is still relatively positive, but we still estimate that insolvencies may be mildly higher across nearly all countries than would have been the case if the UK were to remain in the EU.

Disclaimer

This report is provided for information purposes only and is not intended as a recommendation or advice as to particular transactions, investments or strategies in any way to any reader. Readers must make their own independent decisions, commercial or otherwise, regarding the information provided. While we have made every attempt to ensure that the information contained in this report has been obtained from reliable sources, Atradius is not responsible for any errors or omissions, or for the results obtained from the use of this information. All information in this report is provided 'as is', with no guarantee of completeness, accuracy, timeliness or of the results obtained from its use, and without warranty of any kind, express or implied. In no event will Atradius, its related partnerships or corporations, or the partners, agents or employees thereof, be liable to you or anyone else for any decision made or action taken in reliance on the information in this report or for any consequential, special or similar damages, even if advised of the possibility of such damages.

Copyright Atradius N.V. 2017 Atradius N.V. David Ricardostraat 1 · 1066 JS P.O. Box 8982 · 1006 JD Amsterdam The Netherlands Telephone: +31 20 553 9111 Fax: +31 20 553 2811